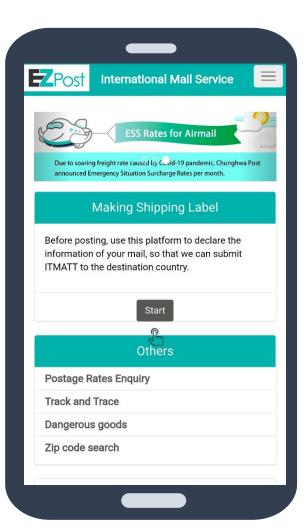




Post International Mail Service International Service Impacts Due To COVID-19 > Airmail services to many destinations may be subject to delay due to limited flights. Airmail services to many destinations are suspended. Many destinations do not provide proof of delivery. During COVID-19 period, no delay compensation for EMS. Making Shipping Label Others Before posting, use this platform to declare the Postage Rates Enquiry information of your mail, so that we can submit Track and Trace ITMATT to the destination country. Dangerous goods Zip code search Start

Making Shipping Label

Printing Shipping Label





Making Shipping Label

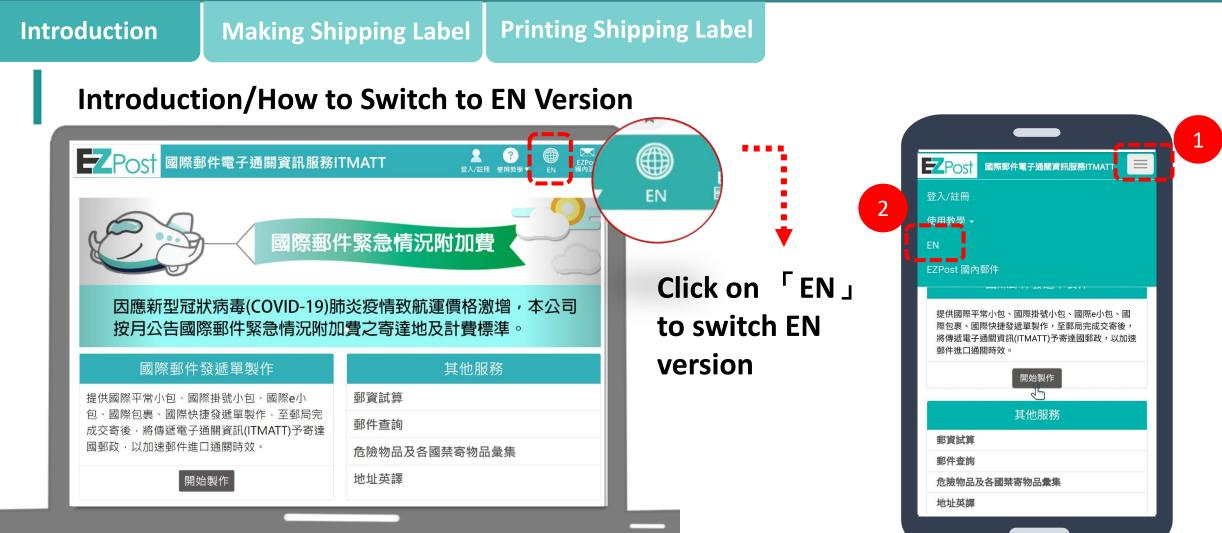
Printing Shipping Label

Introduction/ITMATT

ITMATT Must be Submitted When Sending Mail containing goods Overseas. Before posting, please use the EZPost online posting platform to declare the information of your mail, so that we can submit ITMATT to the destination country.



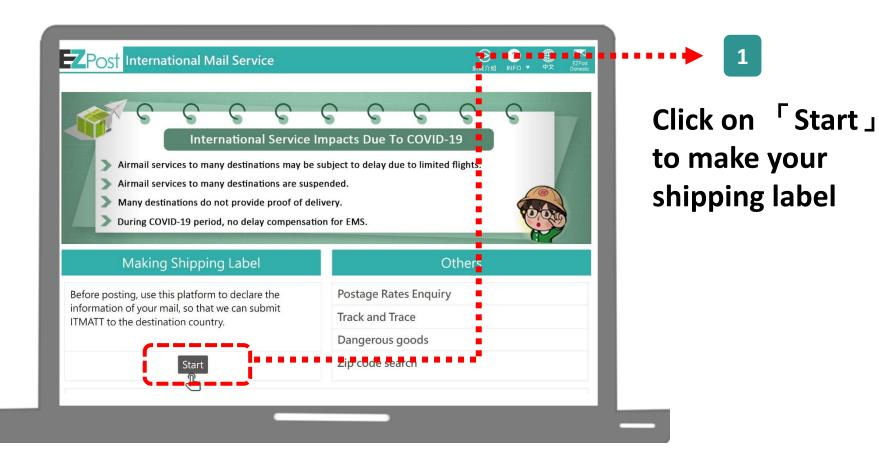


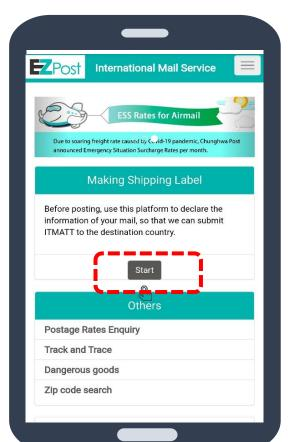




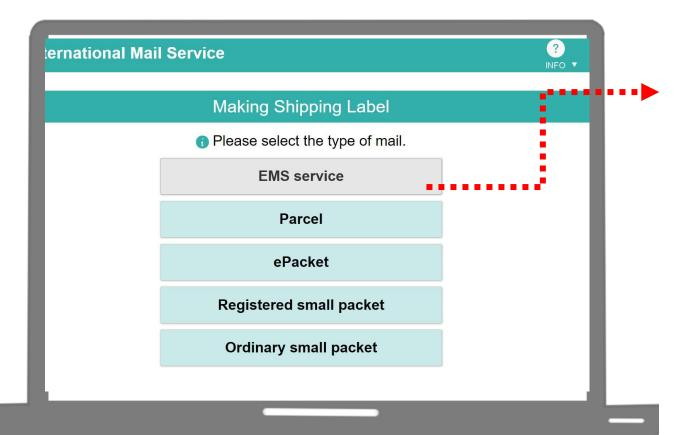
Making Shipping Label

Printing Shipping Label









2 Select the [「]type of mail」 from this menu

TIP

Due to COVID-19, please see the [「]<u>Airmail services available to</u> <u>these destinations</u>」 before posting.



Making Shipping Label

Printing Shipping Label

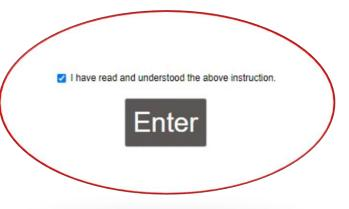
3

Making Shipping Label/Sample : EMS

EMS Instruction

- Please complete this form in English or the language of the country of destination. (Chinese only in Japan, Hong Kong and Macau).
- 2. The conditions of acceptance and the liability of the post for EMS items are given in the postal legislation and Chunghwa Post Company's Website. The indemnity may in no case exceed: (1)for insured EMS items, the amount of the insured value in SDRs; The amount of the value may not exceed the actual value of the contents of the items.
- (2)for other EMS items, amounts calculated by combining the rate of 40 SDR per parcel and the rate of 4.5 SDR per kilogram. Consequential losses or loss of profits shall not be taken into account.
- The liability of delay delivery, which is attributable to the Post, is in accordance with the postal legislation. Consequential losses or loss of profits shall not be taken into account.
- If there is doubt about the insured value declared by the sender, the post office may request the sender to submit a value certificate. If the certificate of value does not comply with the reality., items will not be accepted.
- 5. To clear your item, the Customs in the country (area) of destination need to know what the contents are. You must therefore complete your declaration fully, accurately and legible, otherwise delay and inconvenience may be caused for the addressee. Moreover, a faise, misleading or incomplete declaration may lead, for instance, to the seizure of the item.
- 6. It is also your responsibility to find out what documents, if any (certificate of origin, health certificates, invoices, etc.), are required in the country (area) of destination and to attach them to the item. Postal Administration shall accept no liability for the Customs declarations.
- The sender shall find out what the import and customs regulations of the country (area) of destination. If a non-conforming EMS item is prohibited to import by Customs, the paid postage will not be refunded. Import tariff shall be paid by addressee.
- Any person for posting any dangerous goods, violation of the provisions of Article 112-2 of Civil Aviation Act, shall be subject to a fine from NT\$20,000 to NT\$100,000. If the mail consequently causes damage to Chunghwa Post or other mails, the sender shall take full responsibility.
- For EMS items, inquiries can be made within 4 months from the day after the date of mailing.
 10.Chunghwa Post Company shall have the option of providing the EMS service with foreign

Click the checkbox to confirm that you have read the instruction

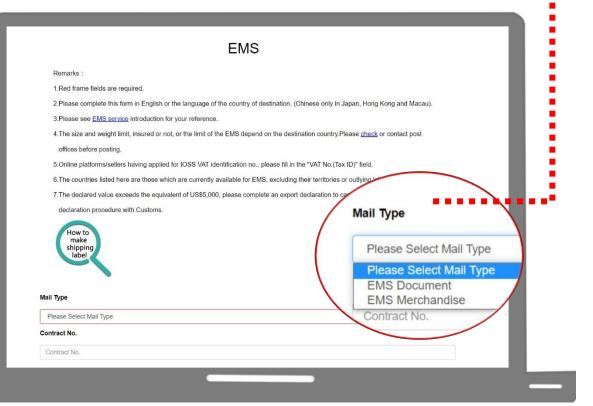




Making Shipping Label

Printing Shipping Label

Making Shipping Label/Sample : EMS



Select EMS Document or EMS Merchandise

TIP

Δ

- Red frame fields are required, others are optional.
- Click on magnifier icon to see how to make shipping label
- Contract no. is required when you are Chunghwa post's contract customer.



Making Shipping Label/Sample : EMS

	Sender	
Sender's Name		
Sender's Name		
Postcode *Postcode search		
Postcode		
Address		
Address(For example, floor, No., alley, street	t, road, dist., etc.)	
Address(City/County)		
Tel. Number(Mobile Phone Number First for S	MS notifying)	
Tel. Number		

Fill in the Sender's address and details

Address	
No.55, S	Sec2, Jinshan S. Rd., Da'an Dist.
Taipei	
Tel. Numl	per(Mobile Phone Number First for SMS notifying)
Tel. Nur	nber
Tel. Nur	nber

TIP

5

 Tel. No. is optional. For mail delivery smoothly, please fill in Tel. No.



Making Shipping Label/Sample : EMS

Addressee	-
Addressee's Name	
Addressee's Name	
Country	
Country	~
Postcode "Please confirm the correct postcode first, If wrong, your mail may be returned by the destination country.	
Postcode	
Address(For example, floor, No., alley, street, road, dist., etc.)	
Address-City/County	
Address-State < Province < Area	
Address-State	

Fill in the Addressee's address and details

6

Address *Please fill out the addressee 's English address corresp				
he first field of address.				
Waxensteinstraße 6				
München				
Address-State Province Area				

Tel no. and VAT no. are optional.

Online platforms/sellers having applied for IOSS VAT identification no., please fill in the "VAT No.(Tax ID)" field.



Making Shipping Label

Printing Shipping Label

Making Shipping Label/Sample : EMS

ze-length(cm)(1 decimal place)		Cine laight/am)/d desimal place)
	Size-Width(cm)(1 decimal place)	Size-Height(cm)(1 decimal place)
Size-length(cm)	Size-Width(cm)	Size-Height(cm)
	I the value of the items, otherwise, in the case of los	s, de actual value will be competisated.

Fill in Item details

- ✓ Select ^ΓCategory of Item 」
- Total Weight : Number only. Total weight should be greater than or equal to the sum of the weight of each item.
- ✓ Size : Number only
- Vol. Weight : The system automatically calculates
- Amount Insured : Optional Enter the additional amount of amount insured that you would like to purchase for your mail



Making Shipping Label/Sample : EMS

	Item Detail		B Declare contents, quantity, value and etc.
Currency			
TWD(新台幣)		¥	
	Item1		Click on [「] Enter」 to complete
Content*The following information is important for the Custor	ms of the destination country. Inaccurate declaration ma	hay cause your mail to be returned.	
Content			your shipping label
Quantity Unit Price	Content weight(kg)(3 decimal places)		your shipping label
Quantity Unit Price	Content weight(kg)	Value	
HS Tariff Number	Country of	f Origin <u>Country code table</u>	提醒
HS Tariff Number	TW		していた。日生
Please confirm whether the information in	Add Item each field is correct. After clicking "Ent Enter Delete		 Up to 40 items can be filled in. Mail to EU countries, it is recommended to fill in HS Tariff No.



Making Shipping Label

Printing Shipping Label

Making Shipping Label/Sample : EMS

Complete.Your tracking number is EG000001598TW.This tracking number is valid for 30 days.Choose one of the following methods to print. 1.Download the dispatch note and commercial invoice, then print with your printer directly. 2.Capture the QRCODE with screenshot or photo shooting, then go to post office with EZPost printer for printing. (<u>Where</u> is EZPost printer)

3.Post office without EZPost printer : Download the dispatch note and commercial invoice in your mobile phone. Then go to post office for assistance.



Download the dispatch note & commercial invoice

Back

Continue to add EMS

% The dispetch note contains 4 copies of A5 size: proof of delivery, sender's copy, post office copy, recipient's copy; and customs declaration (A4 size) in addition, the commercial invoice is in one conv (A4 size).

10 Complete your shipping label

TIP


- Your shipping label is valid for 30 days •
- If the information is incorrect, please make the shipping label again. The original one is ignored •



Making Shipping Label

Printing Shipping Label

Printing Shipping Label : Method 1 Print it with your own printer



Click on [「]Download the dispatch note and commercial invoice 」 to download your shipping label file

2 Open the your shipping label file and print it with your printer

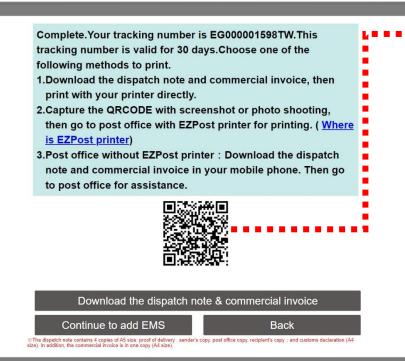


Making Shipping Label

Printing Shipping Label

1

Printing Shipping Label: Method 2 Print it with EZPost Printer




Capture the QRCODE

- 2 Go to the post office with EZPost printer
- 3 Scan QRCODE or enter tracking no. to print your shipping label



Printing Shipping Label : Method 3 Ask post office for assistance in printing



1 Click on ^Г Download the dispatch note and commercial invoice J to save your shipping label in your mobile phone

- Ask the post office's email address first and send your shipping label file to the post office's email
- The post office will assist you
 to print it